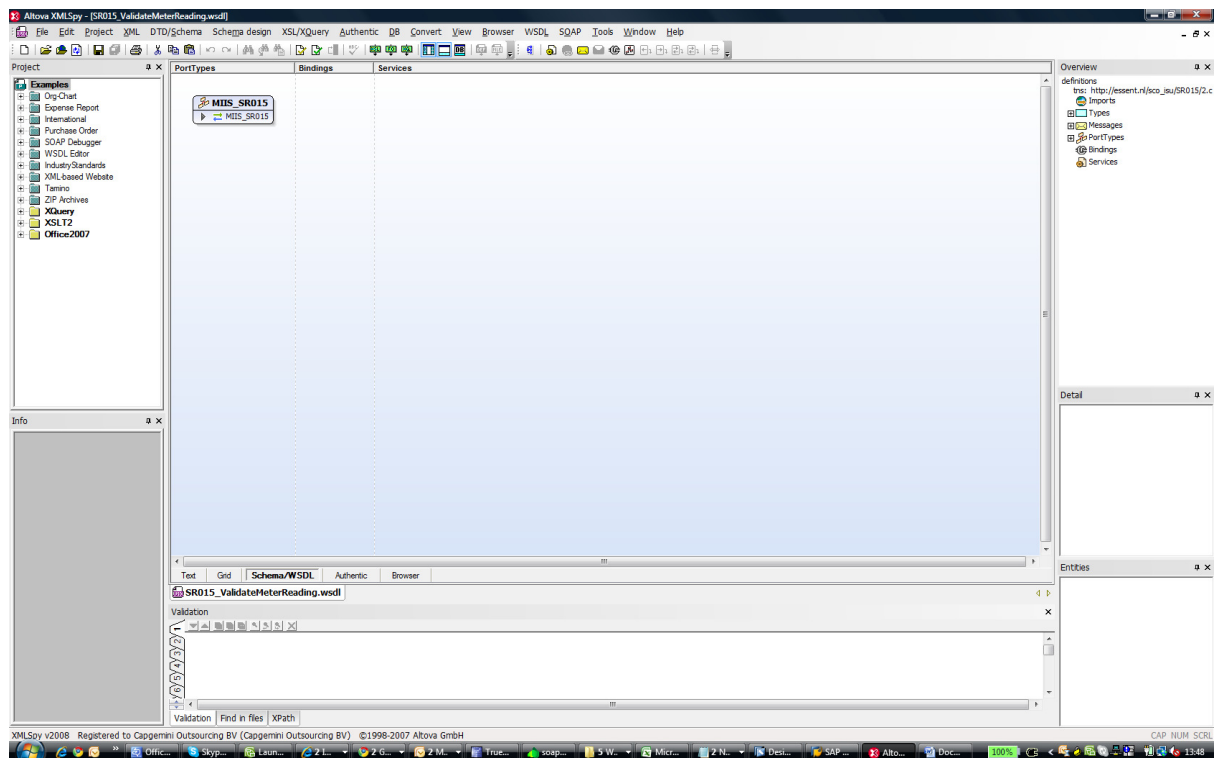
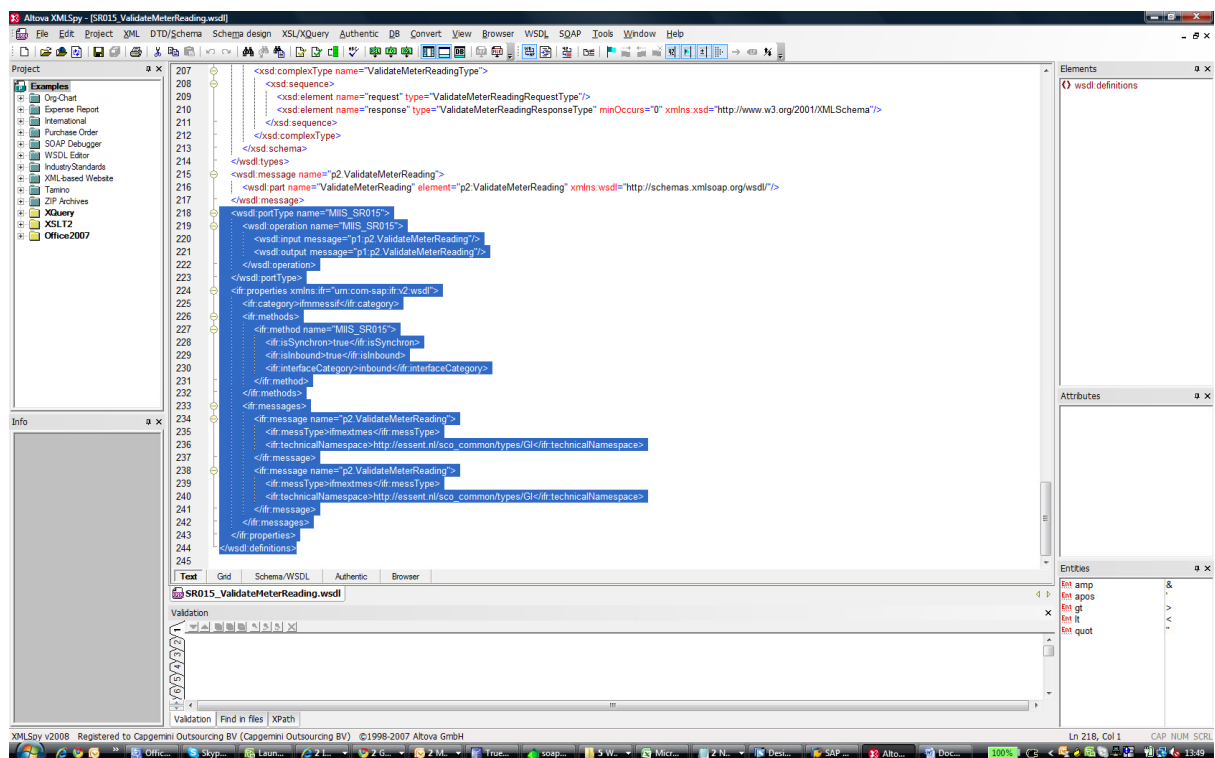


1) Open the newly generated wsdl in XML spy



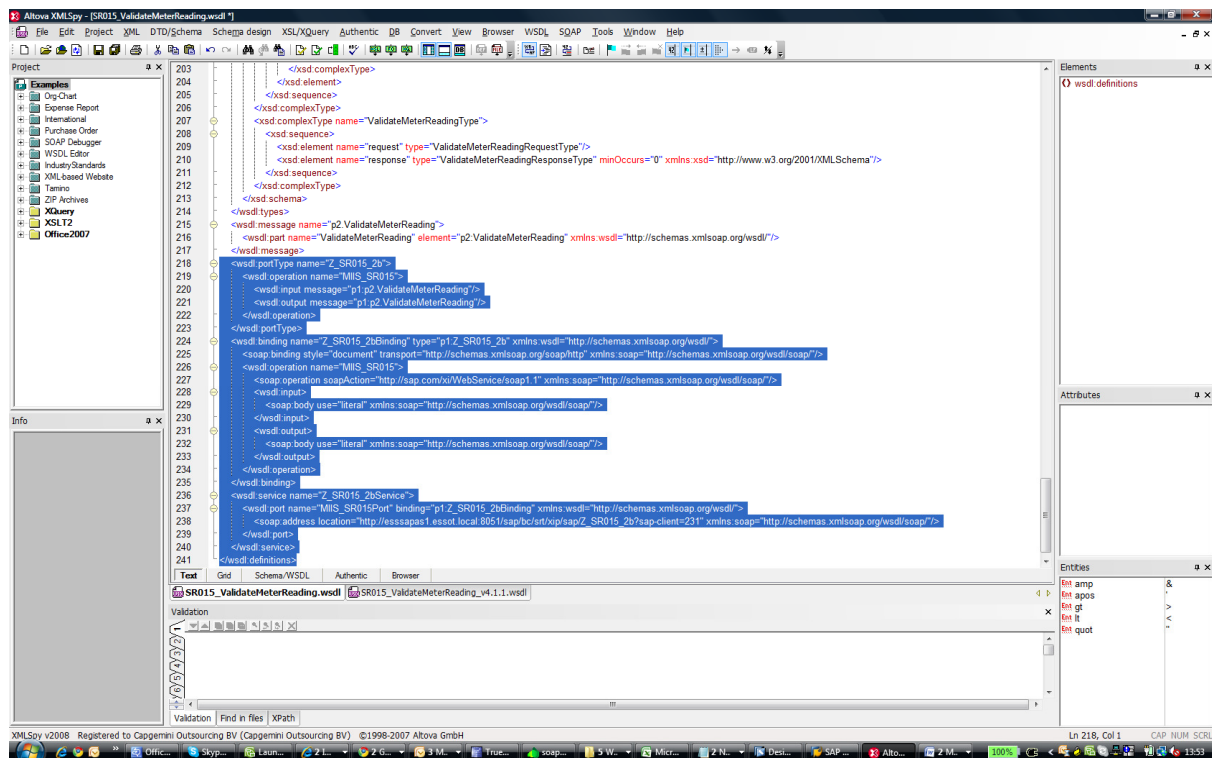
2) Got to text view and highlight from the tag </wsdl:message>



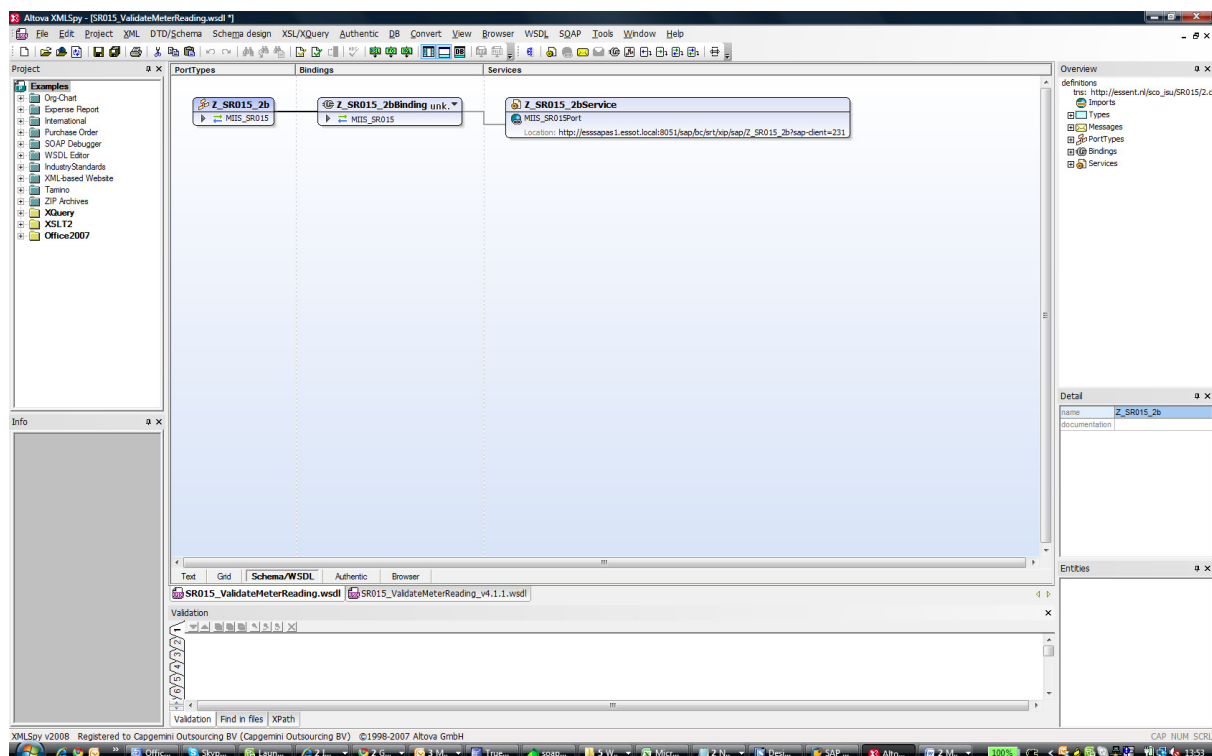
3) Insert the following text.

```
<wsdl:portType name="Z_SR015_2b">
  <wsdl:operation name="MIIS_SR015">
    <wsdl:input message="p1:p2.ValidateMeterReading"/>
    <wsdl:output message="p1:p2.ValidateMeterReading"/>
  </wsdl:operation>
</wsdl:portType>
<wsdl:binding name="Z_SR015_2bBinding" type="p1:Z_SR015_2b"
xmlns:wsdl="http://schemas.xmlsoap.org/wsdl/">
  <soap:binding style="document"
transport="http://schemas.xmlsoap.org/soap/http"
xmlns:soap="http://schemas.xmlsoap.org/wsdl/soap/">
    <wsdl:operation name="MIIS_SR015">
      <soap:operation soapAction="http://sap.com/xi/WebService/soap1.1"
xmlns:soap="http://schemas.xmlsoap.org/wsdl/soap/">
        <wsdl:input>
          <soap:body use="literal"
xmlns:soap="http://schemas.xmlsoap.org/wsdl/soap/">
        </wsdl:input>
        <wsdl:output>
          <soap:body use="literal"
xmlns:soap="http://schemas.xmlsoap.org/wsdl/soap/">
        </wsdl:output>
      </wsdl:operation>
    </wsdl:binding>
    <wsdl:service name="Z_SR015_2bService">
      <wsdl:port name="MIIS_SR015Port" binding="p1:Z_SR015_2bBinding"
xmlns:wsdl="http://schemas.xmlsoap.org/wsdl/">
        <soap:address
location="http://esssapas1.essot.local:8051/sap/bc/srt/xip/sap/Z_SR015_2b?sap-client=231"
xmlns:soap="http://schemas.xmlsoap.org/wsdl/soap/">
        </wsdl:port>
      </wsdl:service>
    </wsdl:definitions>
```

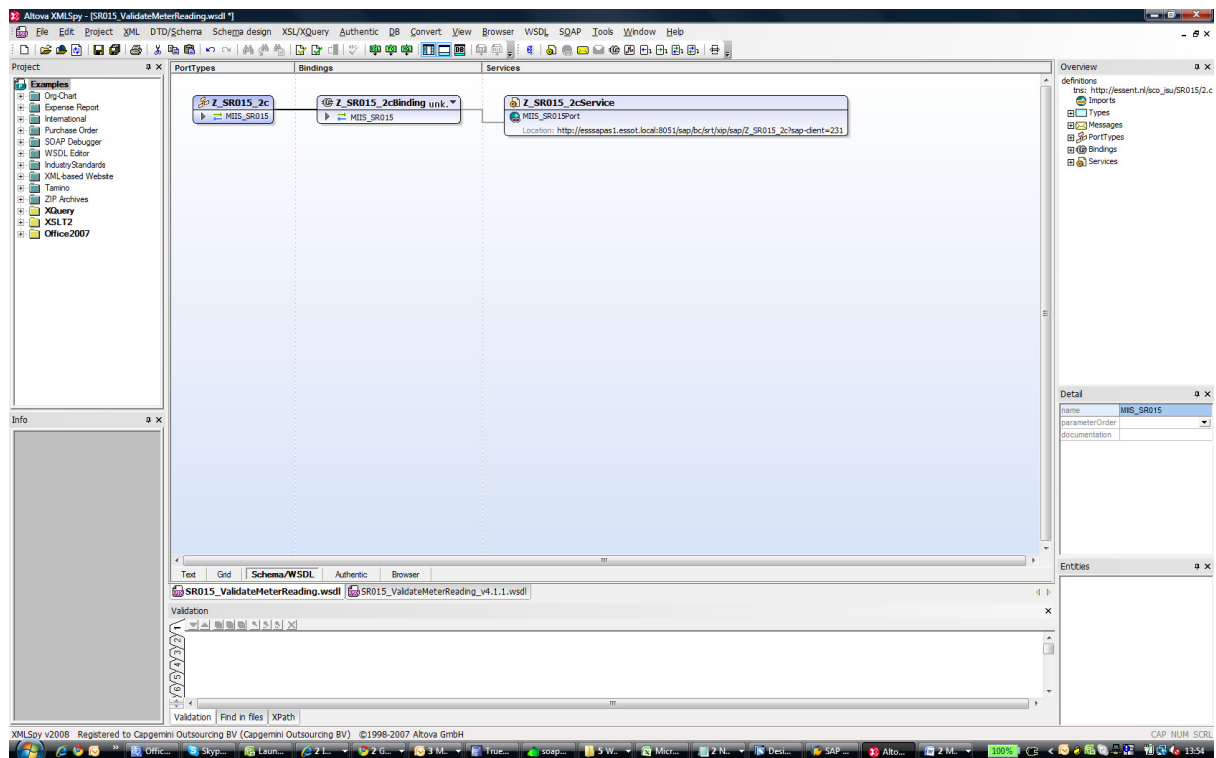
4) Your wsdl should now look like the below



5) Go to the “schema/WSDL” view and alter all references for Z_SR015_2b to Z_SR015_2c



6) it should look like the below.



7) Save.